

The most energy efficient way to ventilate your home

You wouldn't drink dirty water, why breathe dirty air?

The Building Code requires new and renovated homes to be energy-efficient. Living spaces are sealed from the effects of outdoor weather, almost as air-tight as a plastic bag.

In Winter, people spend the majority of time indoors, and with windows and doors tightly shut for energy efficiency and security, pollutants that result from normal daily living accumulate to unhealthy levels

NZ MADE SINCE 1982

FACT: From 1982, we have continuously manufactured Genuine Heat Recovery Ventilators. Since producing the first (NZ) genuine home HRV, CLEANAIRE HRV has perfected the "Crossflow" Heat Exchanger, to suit the New Zealand climate.

CONTINUOUS TRICKLE VENTILATION TO COMPLY WITH NZS3403

The CLEANAIRE HRV provides continuous balanced outdoor air "trickle ventilation", to dilute excessive moisture and indoor contaminants, so the indoor environment is fresh, dry and healthy. When installed as per our plan & instructions, the CLEANAIRE HRV complies with **NZ Standard 4303:1990 "Ventilation for Acceptable Indoor Air Quality"** which calls for continuous ventilation at a rate of 0.35 ACH (Air Changes per Hour) - equivalent to one complete air change every 3 hours.

EUROVENT CERTIFIED ALUMINIUM HEAT EXCHANGER

Heatex (Sweden) Aluminium Air to Air Heat Exchanger is Eurovent Certified. The "Heatex" was first designed for Avon, for NZ conditions, in 1982. We provide an unconditional 12 Year Warranty on the Heatex Heat Exchanger.

ENERGY EFFICIENT HEAT RECOVERY

Depending on model and conditions, the CLEANAIRE can recover up to 80-95% of waste heat, and save up to 15 times the energy it consumes.

CLEANAIRE PERFORMS BEST WHEN WINTER CONDITIONS ARE WORST

The greater the temperature difference (indoors warmer - outdoors colder), the better the CLEANAIRE HRV will dehumidify the indoor environment - <u>no sunshine or warm roofspace required.</u>

The best solution for a dry, healthy home



HOW IT WORKS

Up to 95% of exhaust waste heat is recovered and returned to the home



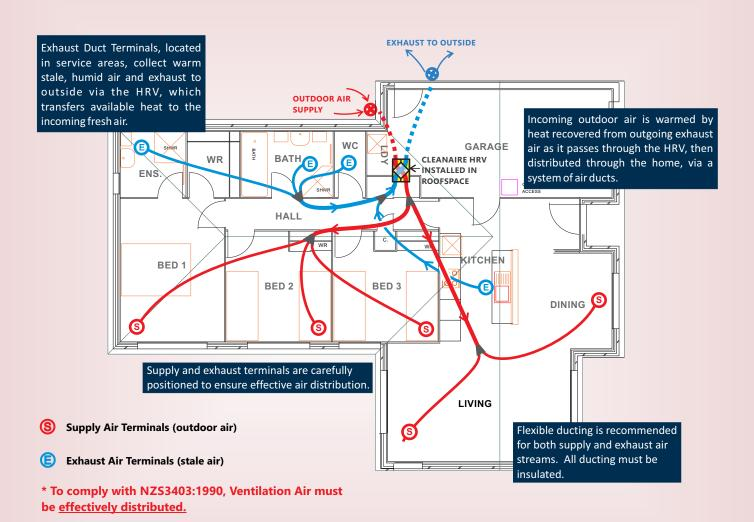
Stale humid indoor air is continuously exhausted and replaced with 100% fresh, outdoor air.

Up to 80-95% (depending on model & conditions) of waste heat from the exhaust air stream is "captured" by the Aluminium Heat Exchanger and transferred to warm the incoming cold outdoor air.

The warm, dry, outdoor air is filtered before being continuously distributed throughout your home, to create a dry, healthy indoor environment.

In some conditions, airborne humidity condenses in the Heat Exchanger and is drained to outside via the integral condensate drain.

EFFECTIVE AIR DISTRIBUTION*



SPECIFICATIONS

Avon currently manufacture three standard domestic CLEANAIRE HRV models: the **CL130**, **CL200** and the **CL300**. We can also offer custom built larger capacity units domestic/commercial applications - contact us to enquire.

MODEL	CL130	CL200	CL300	Standard Control Panel ON/OFF Switch & Infinitely Variable Fan Speed Controller.
FOR HOMES UP TO (max) FAN CAPACITY	150m²	235m²	350m²	CLEANAIRE MATERIORIE AND
0.35 Air Changes (ACH)*	35lps*	55lps*	83lps*	(o-1) 2 3 3 0 0 0 0 0 0 0 0 0 0 0 0 0 0 0 0 0
MAX (e.g. for Summer)	83lps	152lps	195lps	over 15 5
POWER CONSUMPTION				Pic 600 274 20"
At 0.35 Air Changes (ACH)*	50W*	46W*	170W*	Optional Summer Bypass Control Panel
Max Fan Speed	170W	170W	336W	Includes additional
EFFICIENCY (Up to Max)**	80%**	95%**	95%**	Summer/Winter Switch.
WEIGHT	18kgs	22kgs	31kgs	MEAN NACCOUNTY VENT LANDIN
DIMENSIONS (mm) L x H x D	944x349x436	841x559x436	1062x509x437	GURNER WINDER
* To comply with NZS4303:199 in a home of the max recommended area & a ceiling height of 2.4m, (Ventilating at a rate of 0.35ACH (Air Changes Per Hour)) ** Certified by www.eurovent.eu. Actual efficiency varies with conditions.				O South Division Services

FEATURES

COMPACT ALUMINIUM CABINET - Lightweight, durable and easy to install (quick release spigots)- fits through most manholes.

HIGH EFFICIENCY EC FANS - Ultra quiet and almost vibration free.

ALUMINIUM HEAT EXCHANGER - Up to 80-95% efficient.

WASHABLE AIR FILTERS - 2 x Integral Air Filters + a spare set supplied with each unit - low cost & easy to replace.

INTEGRAL CONDENSATE DRAIN - 7.5m semi rigid drain tube supplied (15mm dia condensate drain outlet)

GIMMICK FREE CONTROLLER - Easy to use, simply set & forget.

OPTIONS

SUMMER BYPASS DAMPER - Exhaust Air is diverted when in summer mode to avoid unwanted heat recovery.

HOT WATER THERMOSTAT - Ideal for new homes and houses with no current bathroom ventilation. Increases the Ventilation rate when hot water is used (i.e. shower)

"CUT IN HALF KITSET"- The CLEANAIRE is supplied as a "knock-down" Kitset" to enable it to be passed through a manhole and reassembled in the roofspace.

SUPPLEMENTARY AIR FILTERS- Higher grade Air Filters are available if, for example, occupants suffer from hayfever, allergies or if outdoor air is polluted by odours. The "Quick-Fit" Bin Filter is a simple but effective system which can accommodate several types of filters in the same enclosure.



WHY CLEANAIRE IS THE BEST

LOW POWER CONSUMPTION

When installed as recommended, each unit only uses approx 50% of max fan capacity when providing ventilation to comply with NZS4303:1990, leaving the additional approx 50% capacity available for summer ventilation.

ENVIRONMENTALLY FRIENDLY

Helps reduce greenhouse gas emissions by recycling heat otherwise wasted.

CONDENSATION CONTROL

Continuously replaces stale indoor air with fresh, filtered, outdoor air to control condensation and reduce humidity throughout winter, for a dryer, warmer and easier to heat environment.

UNMATCHED WARRANTY

With over 30 years experience, we stand behind each unit we manufacture, and offer an unmatched warranty for peace of mind. Each CLEANAIRE HRV is sold with a 5 year + 7 year Warranty. 5 years on the entire Heat Exchange unit and control panel and a further 7 years on the aluminum Heatex.

ULTRA QUIET OPERATION

In a standard installation to comply with NZ Standard 4303, the CLEANAIRE HRV is so quiet that it is almost inaudible to a person with normal hearing. To reduce any risk of nuisance noise (especially if using the hot water thermostat or running on high speed in summer), we recommend that the CLEANAIRE HRV is located over a service area i.e. bathroom.

DURABILITY & SAFETY

The CLEANAIRE Cabinet and Heat Exchange Core are Aluminum, which in continuous home service, (unlike steel or plastic) cannot rust, burn, degrade, or give out any undesirable chemical smells. 95% of internal wiring cables are Silicone Rubber insulated with an outer Fibreglass Braided Sheath rated to withstand 600°C. All components are certified and proven in service since 1982 and spare parts are always available - we can still provide spares for CLEANAIRE manufactured in 1982. CLEANAIRE complies with all applicable NZ & Australian Standards.



INSTALLATION

Two options are available - DIY or Trade install.

DIY Installation

If supplied with a suitable plan, we provide a layout showing ideal locations for supply & exhaust terminals to create a balanced airflow, if possible we also provide an indicative ducting plan with an estimate of the amount of ducting and associated parts required to install. CLEANAIRE HRVs do not come with any ducting, grilles or duct fittings, these can be sourced through local suppliers or we can offer an optional extra "ducting kitset".

Detailed installation instructions are provided with each unit, so the majority of the installation can be completed by a competent handyman (a registered electrician is required to complete the electrical installation of the unit).

Fully Installed

If you would prefer to have the CLEANAIRE HRV fully installed by an experienced HVAC Trades person, we have installers in most regions - please contact us to find an installer near you.

Installation Requirements

To be able to install the CLEANAIRE HRV, there needs to be sufficient space to install the unit, and to run ducting to supply and exhaust terminals throughout the home.

In a standard installation, the CLEANAIRE HRV & ducting is installed in the roofspace, however some possible solutions to homes with limited space can include underfloor installation or locating the unit in a cupboard with ducting in a specially designed bulkhead. It is important that the CLEANAIRE is accessible for future maintenance.

Mounting

There are three mounting options available with each unit; Suspension Springs and Turnbuckles either from the top four corners or the vertical ends, or EPDM Rubber Mountings (for extra low roofspaces).

MAINTENANCE

To ensure continued efficient operation, we recommend an annual inspection of the CLEANAIRE, filters and duct system. The integral EU3 filters can be gently washed up to 5 times, which is a relatively simple job and does not require a tradeperson to complete. Any optional extra filters fitted are not able to be washed and need replaced as required - (recommend checking these every 6 months initially).

BEWARE - HRV v ERV

There are two fundamental types of Heat Exchangers:

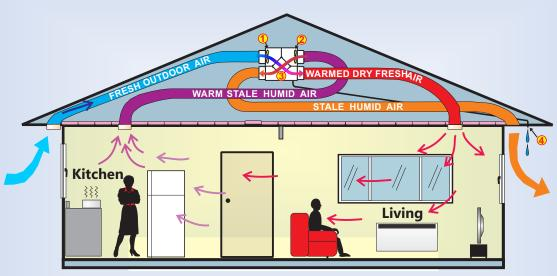
- 1) Heat Recovery Ventilator (HRV) designed to transfer what is known as "sensible heat" from the outgoing air stream to the incoming air stream. In lay terms "sensible heat", is dry heat. A genuine HRV MUST have two fans, an Air to Air Heat Exchanger & a condensate drain. An HRV does not transfer humidity, (water vapour, known as latent heat), from the exhaust air to the incoming fresh air stream.
- 2) ERV or Energy Recovery Ventilator made from pervious material and designed to transfer "latent heat" and "sensible heat" from one air stream to another. In an ERV, latent heat, (which is humidity, water vapour, or humidity), actually passes right through the material that the heat transfer component, (the "core") is made of. Because they transfer moisture, ERV's do not have a condensate drain. In hot humid tropical climates, in conjunction with a (cooling) Air Conditioner, an ERV is more efficient than an HRV.

Most NZ homes with poor ventilation suffer from excessive humidity (condensation). An ERV that transfers dampness from the exhaust air, to the incoming fresh air, is unlikely to control indoor condensation as effectively as an HRV.



NZ Standard 4303:1990 'Ventilation for Acceptable Indoor Air Quality" defines Outdoor Air as "air taken from the external atmosphere and, therefore, not previously circulated through the system" - i.e. not roofspace air.

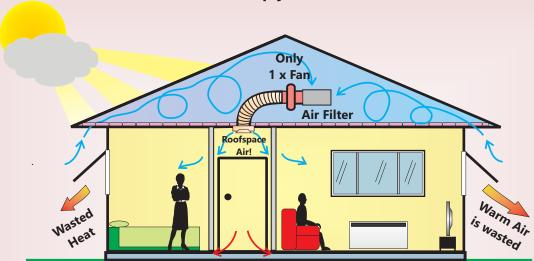
cleanaire - The Genuine Heat Recovery Ventilator COMPLIES with NZ Standard 4303



- ✓ Complies with NZ Standard 4303:1990 "Ventilation for Acceptable Indoor Air Quality" (When installed to our plans)
- ✓ Sunshine is unnecessary
- ✓ Condensation drains to outside
- √ Stale, humid air is exhausted
- ✓ Supply Air is fresh, outdoor air

- A "Genuine" HRV must have :-
- **1** SUPPLY FAN
- 2 EXHAUST FAN
- HEAT EXCHANGER (continuously transfers heat from the exhaust air to incoming outdoor air.
- **4** CONDENSATE DRAIN

Positive Pressure System - Has No Heat Exchanger! Does NOT Comply with NZ Standard 4303



- Does NOT comply with NZ Standard 4303:1990 "Ventilation for Acceptable Indoor Air Quality"
- * No sun, No heat! even when the sun shines, heat is limited.
- * Warm air is wasted to outside
- * Roof space air is often contaminated by birds, spiders and rodents.
- × In the event of a roof space fire, a Positive Pressure System may force smoke into the home and accelerate the fire.



Proud Supporters of Emirates Team New Zealand since 1987

Contact us for a Free Quote 0800 DRYAIR (0800 379 247)

www.cleanaire.co.nz





25 Taurus Place, Bromley, Christchurch P: (03) 381 5595, E: info@avonelectric.co.nz, W: www.avonelectric.co.nz

